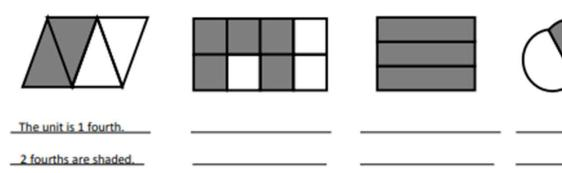
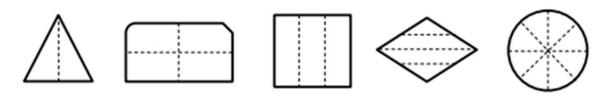
## Fraction Worksheets (Equal Parts)

Each shape is a whole divided into equal parts. Name the fractional unit and then count and tell how
many of those units are shaded. The first one is done for you.



2. Circle the shapes that are divided into equal parts. Write a sentence telling what "equal parts" means.



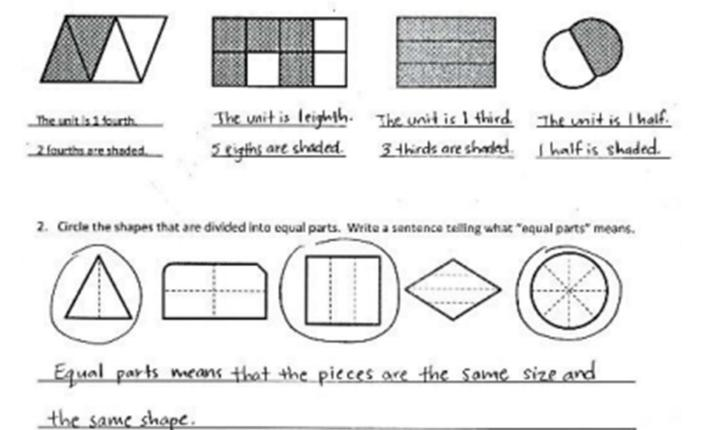
3. Each shape is 1 whole. Estimate to divide each into 4 equal parts. Name the fractional unit below.



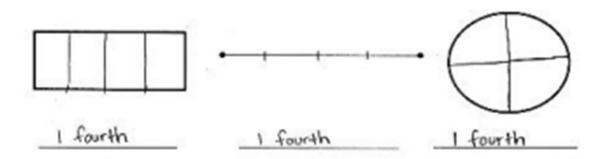
Go to <u>onlinemathlearning.com</u> for more free math resources

## Fraction Worksheets (Equal Parts)

 Each shape is a whole divided into equal parts. Name the shaded fractional unit and then count and tell how many of those units are shaded. The first one is done for you.



3. Each shape is 1 whole. Estimate to divide each into 4 equal parts. Name the fractional unit below.



Go to <u>onlinemathlearning.com</u> for more free math resources