Lesson 19

Objective: Create and solve multi-step word problems from given tape diagrams and equations.

Related Topics: More Lesson Plans for the Common Core Math

Suggested Lesson Structure

Fluency Practice (12 minutes)
Application Problem (5 minutes)
Concept Development (30 minutes)
Student Debrief (13 minutes)
Total Time (60 minutes)

Fluency Practice (12 minutes)

- Convert Meters to Kilometers and Meters **4.MD.1** (8 minutes)
- Convert Units 4.MD.1

Sprint: Convert Meters to Kilometers and Meters (8 minutes)

Materials: (S) Convert Meters to Kilometers and Meters Sprint

Note: Reviewing unit conversions that were learned in third grade will help prepare the students to solve problems with meters and kilometers in Topic A of Module 2.

(4 minutes)

Convert Units (4 minutes)

Note: Reviewing unit conversions that were learned in third grade will help prepare the students solve problems with centimeters and meters in Topic A of Module 2.

Materials: (S) Personal white boards

- T: (Write 1 m = ____ cm.) How many centimeters are in a meter?
- S: 1 m = 100 cm.

Repeat process for 2 m, 3 m, 8 m, 8 m 50 cm, 7 m 50 cm, and 4 m 25 cm.

- T: (Write 100 cm = ____ m.) Say the answer.
- S: 100 m = 1 m.
- T: (Write 150 cm = ____ m ____ cm.) Say the answer.
- S: 150 cm = 1 m 50 cm. Repeat process for 250 cm, 350 cm, 950 cm, and 725 cm.

Create and solve multi-step word problems from given tape diagrams and equations. 3/25/14





Application Problem (5 minutes)

For Jordan to get to his grandparents' house, he has to travel through Albany and Plattsburgh. From Jordan's house to Albany is 189 miles. From Albany to Plattsburgh is 161 miles. If the total distance of the trip is 508 miles, how far from Plattsburgh do Jordan's grandparents live?

Note: This problem reviews two-step problems from the previous lessons.

Concept Development (30 minutes)

Materials: (S) Problem Set

Suggested Delivery of Instruction for Lesson 19's Word Problem.

1. Draw the labeled tape diagram on the board and give the students the context. Have them write a story problem based on the tape diagram.

Have two pairs of students who you think can be successful with writing a problem work at the board while the others work independently or in pairs at their seats. Review the following questions before beginning the first problem.

- What story makes sense with the diagram?
- What question will I ask in my word problem?

As students work, circulate. Reiterate the questions above.

After 2 minutes, have the two pairs of students share their stories.

For about 1 minute, have the demonstrating students receive and respond to feedback and questions from their peers.

2. Calculate to solve and write a statement.

Give everyone 2 minutes to exchange stories, calculate, and make a statement of the answer.

3. Assess the solution for reasonableness.

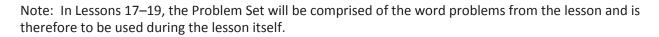
Give students 1–2 minutes to assess and explain the reasonableness of their solution.



Lesson 19:

Create and solve multi-step word problems from given tape diagrams and equations. 3/25/14

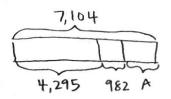




Problem 1

Create and solve a simple two-step word problem from the tape diagram below.

Suggested context: People at a football game.



Problem 2

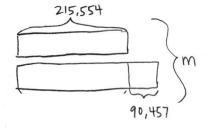
Create and solve a two-step addition word problem from the tape diagram below.

Suggested context: Cost of two houses.



Lesson 19

Students who are ELLs may find it difficult to create their own problem. Work together with a small group of students to explain what the tape diagram is showing. Work with the students to write information into the tape diagram. Discuss what is known and unknown. Together, build a question based on the discussion.

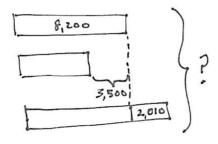


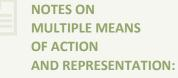
Problem 3

MP.2

Create and solve a three-step word problem involving addition and subtraction from the tape diagram below.

Suggested context: Weight in kilograms of three different whales.





Students below grade level may struggle with the task of creating their own problems. These students may benefit from working together in a partnership with another student. First, encourage them to design a tape diagram showing the known parts, the unknown part, and the whole. Second, encourage them to create a word problem based on the diagram.



Lesson 19:

Create and solve multi-step word problems from given tape diagrams and equations. 3/25/14



Lesson 19

Problem 4

Students use equations to model and solve multi-step word problems.

Display the equation 5,233 + 3,094 + k = 12,946.

- T: Draw a tape diagram that models this equation.
- T: Compare with your partner. Then create a word problem that uses the numbers from the equation. Remember to first create a context, write a statement about the total and a question about the unknown. Then you can tell the rest of the information.

Students work independently. Students can share problems in partners to solve or select word problems to solve as a class.

Problem Set

Please note that the Problem Set in Topic F is comprised of the lesson's problems as stated at the introduction of the lesson.


For some classes, it may be appropriate to modify the assignment by specifying which problems they work on first. Some problems do not specify a method for solving. Students solve these problems using the RDW approach used for Application Problems.


Student Debrief (13 minutes)

Lesson Objective: Create and solve multi-step word problems from given tape diagrams and equations.

The Student Debrief is intended to invite reflection and active processing of the total lesson experience.

Invite students to review their solutions for the Problem Set. They should check work by comparing answers with a partner before going over answers as a class. Look for misconceptions or misunderstandings that can be addressed in the Debrief.







Lesson 19: Date:

Create and solve multi-step word problems from given tape diagrams and equations. 3/25/14



1.F.24

(cc) BY-NC-SA

Lesson 19 4•1

Guide students in a conversation to debrief the Problem Set and process the lesson. You may choose to use any combination of the questions below to lead the discussion.

- How does a tape diagram help to solve a problem?
- What is the hardest part about creating a context for a word problem?
- To write a word problem, what must you know? There are many different contexts for Problem 2, but everyone found the same answer. How is that possible?
- What have you learned about yourself as a mathematician over the past module?
- How can you use this new understanding of addition, subtraction, and solving word problems in the future?

Exit Ticket (3 minutes)

After the Student Debrief, instruct students to complete the Exit Ticket. A review of their work will help you assess the students' understanding of the concepts that were presented in the lesson today and plan more effectively for future lessons. You may read the questions aloud to the students.



Lesson 19: Date: Create and solve multi-step word problems from given tape diagrams and equations. 3/25/14



Α	Write in kilometers and	meters.			# Correct					
1	2,000 m =	km m	23	3,800 m =	km	m				
2	3,000 m =	km m	24	4,770 m =	km	m				
3	4,000 m =	km m	25	4,807 m =	km	m				
4	9,000 m =	km m	26	5,065 m =	km	m				
5	6,000 m =	km m	27	5,040 m =	km	m				
6	1,000 m =	km m	28	6,007 m =	km	m				
7	8,000 m =	km m	29	2,003 m =	km	m				
8	5,000 m =	km m	30	1,090 m =	km	m				
9	7,000 m =	km m	31	1,055 m =	km	m				
10	6,100 m =	km m	32	9,404 m =	km	m				
11	6,110 m =	km m	33	9,330 m =	km	m				
12	6,101 m =	km m	34	3,400 m =	km	m				
13	6,010 m =	km m	35	4,000 m + 2,000 m =	km	m				
14	6,011 m =	km m	36	5,000 m + 3,000 m =	km	m				
15	6,001 m =	km m	37	4,000 m + 4,000 m =	km	m				
16	8,002 m =	km m	38	8 x 7,000 m =	km	m				
17	8,020 m =	km m	39	49,000 m ÷ 7 =	km	m				
18	8,200 m =	km m	40	16,000 m x 5 =	km	m				
19	8,022 m =	km m	41	63,000 m ÷ 7 =	km	m				
20	8,220 m =	km m	42	17 x 4,000 m =	km	m				
21	8,222 m =	km m	43	13,000 m x 5 =	km	m				
22	7,256 m =		44	84,000 m ÷ 7 =	km	m				
	© Bill Davidson									

۸





Lesson 19: Date:

© 2013 Common Core, Inc. Some rights reserved. commoncore.org

Create and solve multi-step word problems from given tape diagrams and equations. 3/25/14



В	Vrite in kilometers and meters.		ement		# Correct				
1	1,000 m =	km m	23	2,700 m =	km m				
2	2,000 m =	km m	24	3,660 m =	km m				
3	3,000 m =	km m	25	3,706 m =	km m				
4	8,000 m =	km m	26	4,095 m =	km m				
5	6,000 m =	km m	27	4,030 m =	km m				
6	9,000 m =	km m	28	5,006 m =	km m				
7	4,000 m =	km m	29	3,004 m =	km m				
8	7,000 m =	km m	30	2,010 m =	km m				
9	5,000 m =	km m	31	2,075 m =	km m				
10	5,100 m =	km m	32	1,504 m =	km m				
11	5,110 m =	km m	33	1,440 m =	km m				
12	5,101 m =	km m	34	4,500 m =	km m				
13	5,010 m =	km m	35	3,000 m + 2,000 m =	km m				
14	5,011 m =	km m	36	4,000 m + 3,000 m =	km m				
15	5,001 m =	km m	37	5,000 m + 4,000 m =	km m				
16	7,002 m =	km m	38	9 x 8,000 m =	km m				
17	7,020 m =	km m	39	64,000 m ÷ 8 =	km m				
18	7,200 m =	km m	40	17,000 m x 5 =	km m				
19	7,022 m =	km m	41	54,000 m ÷ 6 =	km m				
20	7,220 m =	km m	42	18,000 m x 4 =	km m				
21	7,222 m =	km m	43	14 x 5,000 m =	km m				
22	4,378 m =	km m	44	96,000 m ÷ 8 =	km m				
	© Bill Davidson								



Lesson 19: Date:

Create and solve multi-step word problems from given tape diagrams and equations. 3/25/14



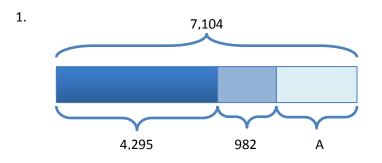
1.F.27

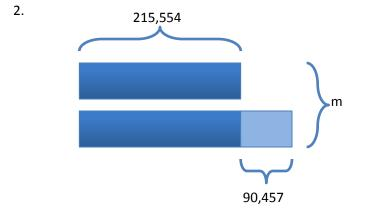
(cc) BY-NC-SA This work is licensed under a Creative Commons Attribution-NonCommercial-ShareAlike 3.0 Unported License.

Name _____

Date _____

Directions: Using the diagrams below, create your own word problem and solve for the missing variable.





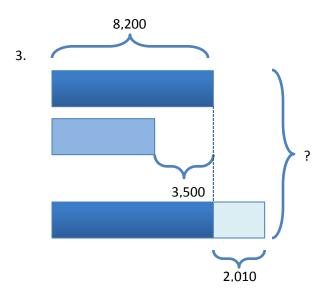


Lesson 19:

Create and solve multi-step word problems from given tape diagrams and equations. 3/25/14







Draw a tape diagram to model the following equation. Write a word problem and solve for the unknown.

4.

26,854 = 17,729 + 3,731 + A

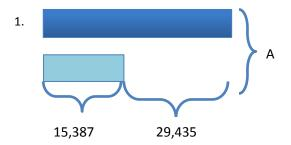


Lesson 19: Date: Create and solve multi-step word problems from given tape diagrams and equations. 3/25/14



Name _____ Date _____

Directions: Using the diagram below, create your own word problem and solve for the missing variable.



Directions: Using the equation below, draw a tape diagram and create your own word problem. Solve for the missing variable.

2.

248,798 = 113,205 + A + 99,937

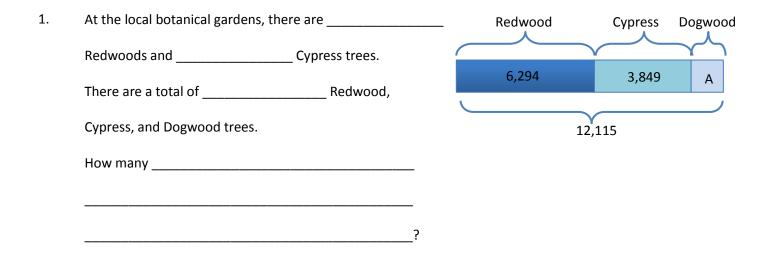


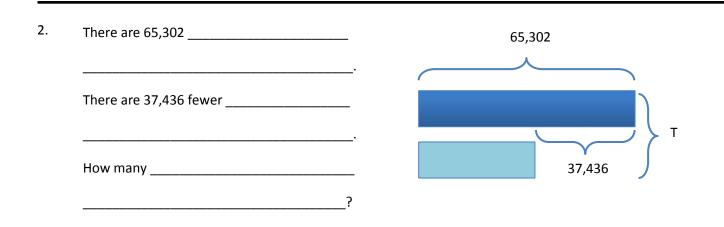
Lesson 19: Date: Create and solve multi-step word problems from given tape diagrams and equations. 3/25/14



Date Name _____

Directions: Using the diagrams below, create your own word problem to solve for the missing variable.







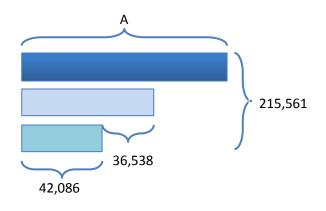
Lesson 19:

Create and solve multi-step word problems from given tape diagrams and equations. 3/25/14



(cc) BY-NC-SA

3. Use the following tape diagram to create a word problem to solve for the missing variable.



4. Use the equation 27,894 + A + 6,892 = 40,392 to model a tape diagram, create a word problem, and solve.



Lesson 19: Date: Create and solve multi-step word problems from given tape diagrams and equations. 3/25/14

