Lesson 17

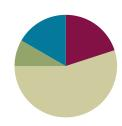
Objective: Model the relationship between multiplication and division.

Related Topics: More Lesson Plans for the Common Core Math

Suggested Lesson Structure







Fluency Practice (12 minutes)

■ Divide by 4 **3.0A.7** (12 minutes)

Sprint: Divide by 4 (12 minutes)

Materials: (S) Divide by 4 Sprint

Note: Framing division through missing factors in multiplication sentences builds a strong foundation for understanding the relationships between multiplication and division. See *Directions for Administration of Sprints* in Lesson 2.

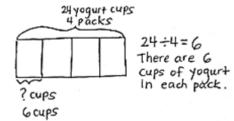
Between sprints you may want to substitute movement exercises with the following suggestions:

- Count by twos to 20 forward and backward.
- Count by threes to 30, hum/talk forward and backward. For example, hum as you think 1, 2, say 3, hum 4, 5, say 6, etc.
- Count by fives to 50 forward and backward.

Application Problem (5 minutes)

Mrs. Peacock bought 4 packs of yogurt. She had exactly enough to give each of her 24 students 1 yogurt cup. How many yogurt cups are there in 1 pack?

Note: This problem is designed to lead into the concept development. In Problem 1, students will analyze how a number bond represents the division sentence, $24 \div 4$.





Lesson 17: Date: Model the relationship between multiplication and division. 3/27/14



Concept Development (33 minutes)

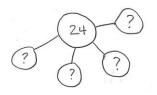
Materials: (S) Personal white boards

Problem 1: Use the number bond to relate multiplication and division.

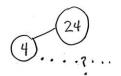
- T: (Draw or project the number bond shown at right.)
- T: The number bond represents the division sentence you wrote to solve the application problem. Turn and tell your partner how it shows 24 ÷ 4.
- S: (Discuss.)
- T: Look back at the application problem. Is the unknown in the number bond the same as the unknown in the division problem? What does it represent?
- S: They're the same. The unknown represents the size of the groups.
- T: (Project a second number bond where the total and 1 part is drawn. Write ___ x 4 = 24.) Skip-count by fours to find the unknown factor. Each time you say a four, I will make a new part of my number bond.
- S: 4, 8, 12, 16, 20, 24. (Draw the parts as students count.)
- T: How many fours make 24?
- S: 6 fours!
- T: So $24 \div 4$ equals?
- S: 6!
- T: The division sentences are the same. But how do the quotients in the two number bonds represent different things?
- S: The 6 in the first number bond represents the size of the groups. The 6 in the second number bond represents the number of groups.

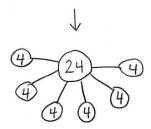
Repeat the process with $32 \div 4$. (Model how the quotient can represent the number of groups or the size of the group.)

- T: How do the multiplication and division sentences relate in each example?
- S: I thought of the division sentence like a multiplication sentence with an unknown factor and skip-counted by four until I reached the total.











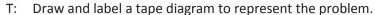
NOTES ON MULTIPLE MEANS OF ACTION AND EXPRESSION:

32 ÷ 4 is also used in problem set Problem 3. Because it is a duplicate, the suggestion for completing the problem set is for students to save Problem 3 until the end. However, depending on your class, you may find it useful to preview the example here and have them complete it as one of the first problems they do independently on the problem set. This will build confidence by giving students an immediate sense of success.



Problem 2: Solve word problems to illustrate the relationship between multiplication and division.

Write or project the following problem: A classroom has tables that seat a total of 20 students. 4 students are seated at each table. How many tables are in the classroom?



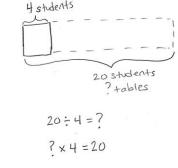
- S: (Draw diagram shown at right.)
- T: Without solving, write a division sentence and a multiplication sentence with an unknown factor to represent your drawing.



S: The number of groups.

MP.2

T: Tell your partner your strategy for solving each equation.



- To solve the division I will add units of 4 to the tape diagram until I get to 20. -> That is just skipcounting by fours. Skip-counting is a way to solve the multiplication too. \rightarrow The strategies are the same for both equations because you can use one to solve the other.
- Solve both equations now.

Repeat the process with $16 \div 4$. (Problem 2 models division where the quotient represents the number of groups.)


Problem Set (10 minutes)

Students should do their personal best to complete the Problem Set within the allotted 10 minutes. For some classes, it may be appropriate to modify the assignment by specifying which problems they work on first. Some problems do not specify a method for solving. Students solve these problems using the RDW approach used for Application Problems.

Student Debrief (10 minutes)

Lesson Objective: Model the relationship between multiplication and division.

The Student Debrief is intended to invite reflection and active processing of the total lesson experience. Invite students to review their solutions for the Problem Set. They should check work by comparing answers with a partner before going over answers as a class. Look for misconceptions or misunderstandings that can be addressed in the Debrief. Guide students in a conversation to debrief the Problem Set and process the lesson. You may



choose to use any combination of the ideas below to lead the discussion.

MP.7

- On problem set Problem 1 what patterns did you notice in the array?
- How did the patterns you noticed help you solve the multiplication and division sentences?
- Share student work from Problems 3 and 4.
 Students may have solved using number bonds or tape diagrams, multiplication or division.
 Compare approaches.
- How can a number bond show both multiplication and division?
- Discuss: Division is an unknown factor problem.
- In Problems 3 and 4, the unknown is the size of each group. What is different about Problem 4? (It is a two-step problem.)

Exit Ticket (3 minutes)

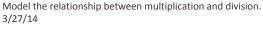
After the Student Debrief, instruct students to complete the Exit Ticket. A review of their work will help you assess the students' understanding of the concepts that were

NYS COMMON CORE MATHEMATICS CURRICULUM The baker packs 36 bran muffins in boxes of 4. Draw and label a tape diagram to find the number boxes he packs.

4 moffins 36-4=9 He packs 9 boxes of muffins. 36 muffins ? boxes 4x 8 = 32 There are 8 glasses in each row. 4, 8, 12, 16, 20, 24, 28, 32 4. Janet paid \$28 for 4 notebooks. Each notebook costs the same amount. What is the cost of 2 notebooks? 28:4=7 4×7=28 \$28 7+7=14 4 notebooks 2 notebooks cost \$14. COMMON Lesson #: engage^{ny}

presented in the lesson today and plan more effectively for future lessons. You may read the questions aloud to the students.







Lesson 17:

Date:

Α

Multiply or divide

Correct ____

	Multiply or divide.			
1	2 x 4 =	23	x 4 = 40	
2	3 x 4 =	24	x 4 = 8	
3	4 x 4 =	25	x 4 = 12	
4	5 x 4 =	26	40 ÷ 4 =	
5	1 x 4 =	27	20 ÷ 4 =	
6	8 ÷ 4 =	28	4 ÷ 1 =	
7	12 ÷ 4 =	29	8 ÷ 4 =	
8	20 ÷ 4 =	30	12 ÷ 4 =	
9	4 ÷ 1 =	31	x 4 = 16	
10	16 ÷ 4 =	32	x 4 = 28	
11	6 x 4 =	33	x 4 = 36	
12	7 x 4 =	34	x 4 = 32	
13	8 x 4 =	35	28 ÷ 4 =	
14	9 x 4 =	36	36 ÷ 4 =	
15	10 x 4 =	37	24 ÷ 4 =	
16	32 ÷ 4 =	38	32 ÷ 4 =	
17	28 ÷ 4 =	39	11 x 4 =	
18	36 ÷ 4 =	40	44 ÷ 4 =	
19	24 ÷ 4 =	41	12 ÷ 4 =	
20	40 ÷ 4 =	42	48 ÷ 4 =	
21	x 4 = 20	43	14 x 4 =	
22	x 4 = 24	44	56 ÷ 4 =	
		@ Dill David		

© Bill Davidson



Lesson 17: Date:

Model the relationship between multiplication and division. 3/27/14



B Improvement # Correct	B Multply or divide	Improvement	# Correct
-------------------------	------------------------	-------------	-----------

	Multply or divide.				
1	1 x 4 =	2	23	x 4 = 8	
2	2 x 4 =	2	24	x 4 = 40	
3	3 x 4 =	2	25	x 4 = 12	
4	4 x 4 =		26	8 ÷ 4 =	
5	5 x 4 =		27	4 ÷ 1 =	
6	12 ÷ 4 =	2	28	40 ÷ 4 =	
7	8 ÷ 4 =	2	29	20 ÷ 4 =	
8	16 ÷ 4 =	(30	12 ÷ 4 =	
9	4 ÷ 1 =	(31	x 4 = 12	
10	20 ÷ 4 =	(32	x 4 = 24	
11	10 x 4 =	(33	x 4 = 36	
12	6 x 4 =	(34	x 4 = 28	
13	7 x 4 =	(35	32 ÷ 4 =	
14	8 x 4 =	(36	36 ÷ 4 =	
15	9 x 4 =	(37	24 ÷ 4 =	
16	28 ÷ 4 =	(38	28 ÷ 4 =	
17	24 ÷ 4 =	(39	11 x 4 =	
18	32 ÷ 4 =	4	40	44 ÷ 4 =	
19	40 ÷ 4 =	4	41	12 x 4 =	
20	36 ÷ 4 =	4	42	48 ÷ 4 =	
21	x 4 = 16	4	43	13 x 4 =	
22	x 4 = 20	4	44	52 ÷ 4 =	

© Bill Davidson



Lesson 17: Date:

Model the relationship between multiplication and division. 3/27/14



Name _____ Date ___

1. Use the array to complete the related number sentences.





































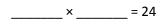










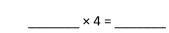








































Lesson 17: Date:

Model the relationship between multiplication and division. 3/27/14



2. The baker packs 36 bran muffins in boxes of 4. Draw and label a tape diagram to find the number of boxes he packs.

3. The waitress arranges 32 glasses into 4 equal rows. How many glasses are in each row?

4. Janet paid \$28 for 4 notebooks. Each notebook costs the same amount. What is the cost of 2 notebooks?



Lesson 17: Date:



(ce) BY-NC-SA

Name	Date	

1. Mr. Thomas organizes 16 binders into stacks of 4. How many stacks does he make? Draw and label a number bond to solve.

2. The chef uses 28 avocados to make 4 batches of guacamole. How many avocados are in 2 batches of guacamole? Draw and label a tape diagram to solve.



Lesson 17:

Date:

Name _____

Date _____

1. Use the array to complete the related number sentences.

















_____×4=12









× 4 = 16

















































2. The teacher puts 32 students into groups of 4. How many groups does she make? Draw and label a tape diagram to solve.

3. The store clerk arranges 24 toothbrushes into 4 equal rows. How many toothbrushes are in each row?

4. An art teacher has 40 paint brushes. She divides them equally between her 4 students. She finds 8 more brushes and divides these equally between the students as well. How many brushes does each student receive?



Model the relationship between multiplication and division.



Lesson 17:

Date:

3/27/14